## techŜtep

Techstep

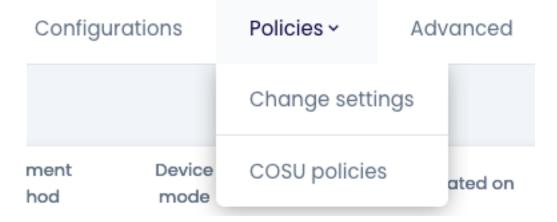
Essentials MDM

Location policy

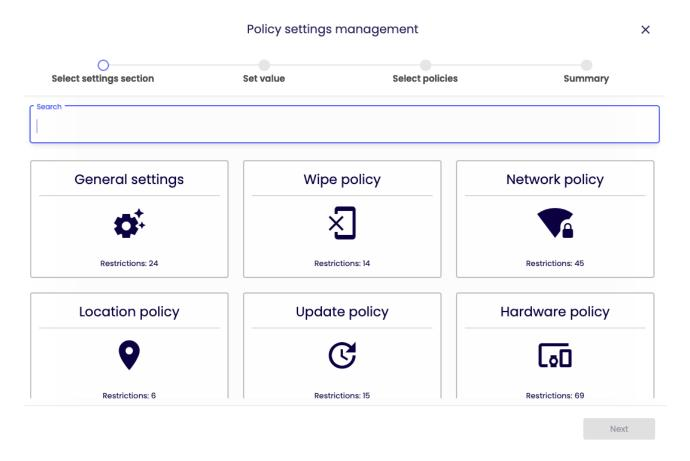
Date: 02/03/2023



To edit the Location policy settings click Policies -> Change Settings

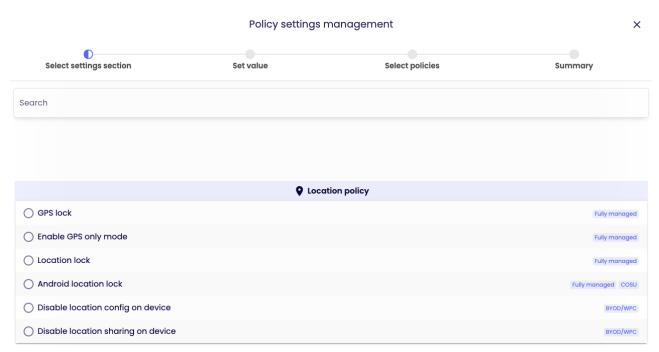


Choose the Location policy category



Within Location policy there are several settings that you can add to your policyset.

tech<sup>\$</sup>tep



Choose the setting you want to configure and click next.

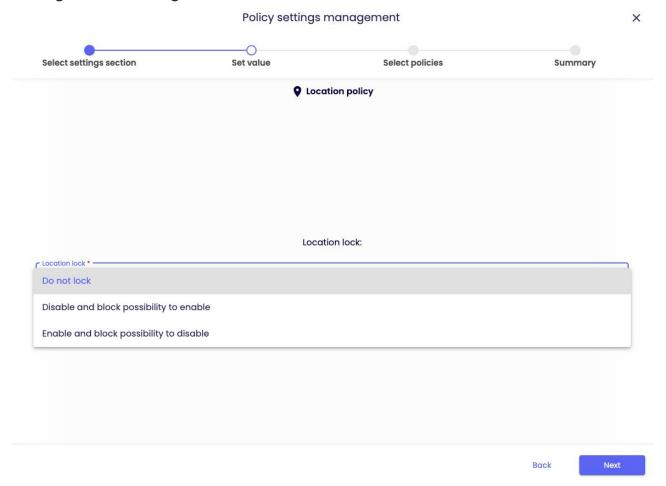
Below is a table of all the settings you can configure within this category with an explanation.

Parameter	Value	Compatibility	
General Settings			
	Possible options:		
GPS Lock	O Do not lock	Fully Managed	
	o Enable GPS		
	<ul> <li>Enable GPS and block</li> </ul>		
	possibility to disable		
	O Disable GPS		
	<ul><li>Disable GPS and block</li></ul>		
	possibility to enable		
	Default value: Do not lock		
Enable GPS only mode	Possible options:	Fully Managed	
	O Yes or no		
	Default value: No		

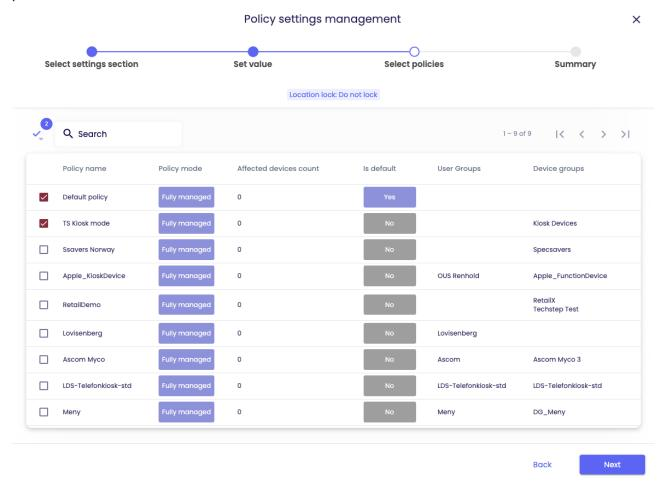
techŜtep

Location lock	Possible options:  O Do not lock O Disable and block possibility to enable O Enable and block possibility to disable Default value: Do not lock	Fully Managed
Android location lock	Possible options:  O Do not lock O Disable GPS and block possibility to enable O Disable location O Enable location and block possibility to disable O Enable location Default value: Do not lock	Fully Managed COSU
Disable location config on device	Possible options:  o Yes or no Default value: No	BYOD/WPC
Disable location sharing on device	Possible options: O Yes or no Default value: No	BYOD/WPC

Configure the setting to the wanted value and click next.



Select the policies you want to add the setting to (You can choose multiple policies) and click next.



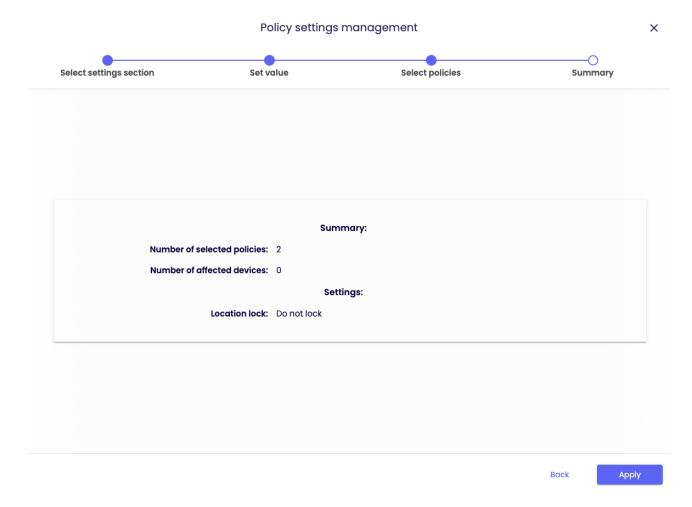
techŜtep

6

You will then be showed a summary of your applied settings and if there are devices affected by the change.

Click Apply to set your configuration change into effect.

Note: When pressing apply, the settings will be applied on the affected devices immediately.



techŜtep

7